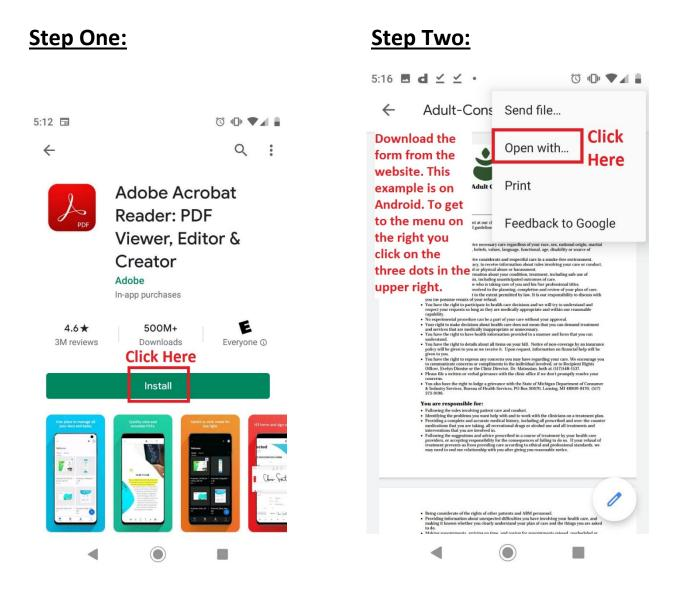
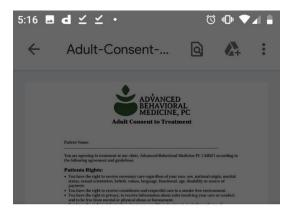
How to Sign a Document Electronically in Adobe Acrobat Reader (Mobile)

**NOTE: Complete the signature last. Saving the file after adding the signature** makes it so the other fields are no longer editable.



## **Step Three:**



Open with...

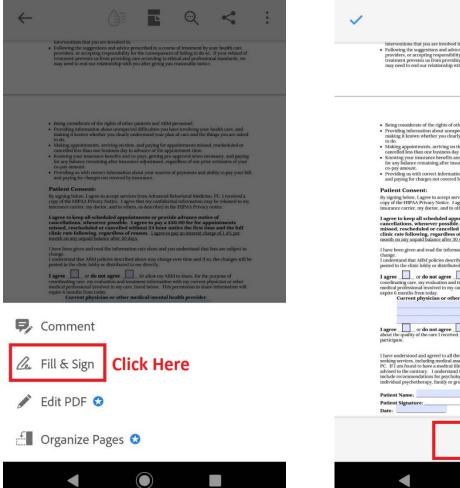





#### **Step Four:**



## Step Five:



## Step Six:

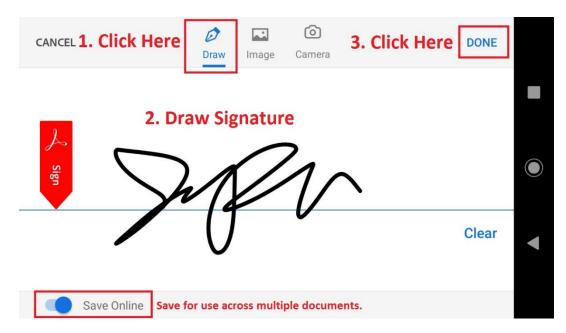


 $\bigcirc$ 

## Step Seven:

~	<b>•</b> -> <b>&lt;</b>
	intervention that you are insided in. 1 Address the suggestion and above processes of irratinent by your health care of address the suggestion and above processing the other and processing the other irrateness provers on from proceeding on exceeding to other and production is standards, see may need to red our relationships units you after going you reasonable notes.
	<text><list-item><list-item><list-item><list-item><list-item><list-item><list-item></list-item></list-item></list-item></list-item></list-item></list-item></list-item></text>
	Create Signature Click Here
	Create Initials

# Step Eight:



#### **Step Nine:**

